



## **Key Features**

- Continuous operation centrifugal fan
- Flow up to 375 m<sup>3</sup>/hr
- Helps reduce condensation and mould problems
- Low noise, long life EC motors
- Complies with Building Regulations
- Standard units have 3 x 125mm diameter extract connections
- Airflex Pro units have 6 x 75mm diameter extract connections
- All units have 1 x 125mm diameter connection on exhaust
- Low specific fan power
- SAP Appendix Q Eligible

### WHV8, WHV8R, WHV8/6, WHV8R/6

Airovent WHV8 / WHV8R is designed to provide extraction levels that comply with the latest Building Regulations 2010 and is SAP Appendix Q Eligible. With three speed settings for low, medium and high speed extraction WHV8 / WHV8R provide quiet and continuous ventilation. Model WHV8R comes equipped with a remote control and built-in humidity sensor for full remote automation.

## HVS10, HVS10R, HVS10/6, HVS10R/6

Airovent HVS10 is designed to provide extraction levels that comply with the latest Building Regulations 2010 and is Appendix Q Eligible. The HVS10 is an exceptionally quiet and energy efficient whole house ventilation system. It has 18 easily adjustable speed settings for comprehensive air flow control to suit the individual requirements of the dwelling. Model HVS10R comes with a remote control and built-in humidity sensor for full automation and 14 speed settings. Model HVS10/6 comes with a kit included to connect the Airflow's Airflex Pro Zero Leakage Ducting Solution.





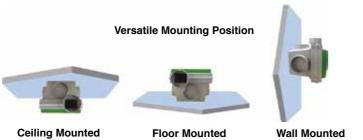


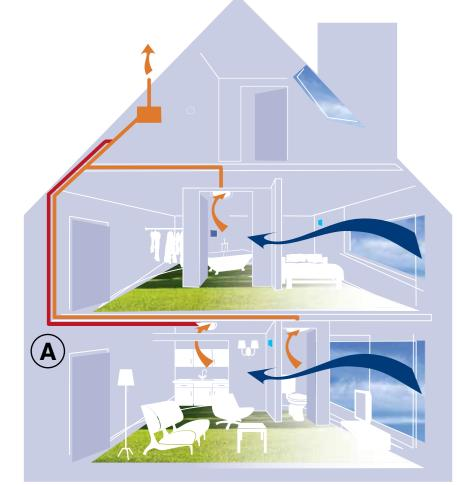
**P S**<sup>+</sup> **in f** 

You Tube

### Applications

- Wholehouse mechanical extract ventilation
- New residential properties and refurbishments
- Extracts from multiple rooms simultaneously
- Connects directly to 125mm diameter pipe and now Airflex Pro 75mm diameter "Zero Leakage" SAP Appendix Q eligible ducting





**Fig A** - Illustrates a typical "System 3" or central extract duct layout, focusing on the 'Best Practice' that the toilet extract is separate to, or positioned in line between the kitchen extract and the extract unit.



iConstant dMEV

Central Extract Ventilation or "System 3" in the Building Regulations (ADF) is a centrally located, continuously running mechanical extract unit with ducts running to moisture producing areas or "wet rooms", such as kitchens, utility rooms, toilets and bathrooms. Natural ventilation through background ventilators replaces extracted stale moist air within the home, ensuring good indoor air quality.

As technology in fan ventilation has developed further there are now alternatives that can be offered for a System 3 solution.

#### dMEV

Continuously running localised fans or dMEV (decentralised mechanical extract ventilation) fans as they are known, may be utilised in place of a centrally running mechanical extract unit ducted to extract areas.

Airflow's tried and tested iCON, LOOVENT eco dMEV and the new iCONstant dMEV fulfil these applications perfectly.

#### iCON dMEV LOOVENT eco dMEV



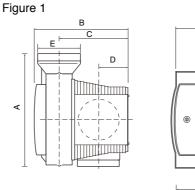


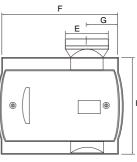
## **Technical Data**

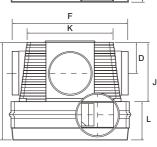
Part No.	Model	Low air flow (m³/hr)	Mid air flow (m³/hr)
72649401	WHV8	120	205
72649501	WHV8R	120	205
90000362	WHV8/6	120	205
90000363	WHV8R/6	120	205
72649601	HVS10	85	248
72649701	HVS10R	110	200
90000343	HVS10/6	85	248
90000364	HVS10R/6	110	200

#### Dimensions (mm)

Airovent WHV8, WHV8R, HVS10, HVS10R



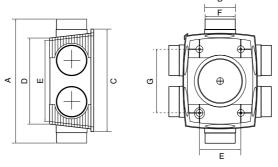




 A
 B
 C
 D
 E
 F
 G
 H
 I
 J
 K
 L

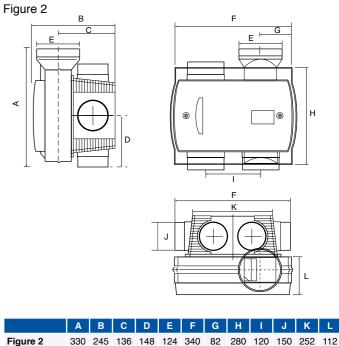
 Figure 1
 330
 275
 205
 88
 124
 340
 82
 280
 275
 166
 252
 112

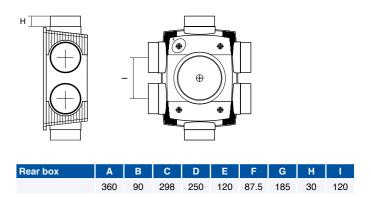
Rear box dimensions for WHV8/6, WHV8R/6, HVS10/6, HVS10R/6



High air flow (m³/hr)	Power watts	Supply
335	13/40/73	230 / V / 1Ph / 50Hz
335	13/40/73	230 / V / 1Ph / 50Hz
335	13/40/73	230 / V / 1Ph / 50Hz
335	13/40/73	230 / V / 1Ph / 50Hz
375	06/26/81	230 / V / 1Ph / 50Hz
375	06/12/20	230 / V / 1Ph / 50Hz
375	06/26/81	230 / V / 1Ph / 50Hz
375	06/12/20	230 / V / 1Ph / 50Hz

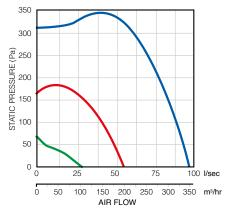
## Airovent WHV8/6, WHV8R/6, HVS10/6, HVS10R/6

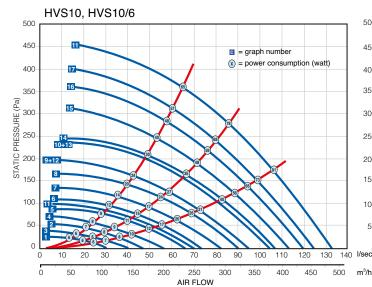




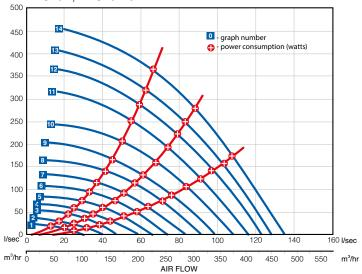
#### Performance

WHV8, WHV8R, WHV8/6, WHV8R/6





#### HVS10R, HVS10R/6



#### HVS10, HVS10/6

	Position	Airflow (m³/h)	(PA)
1.	Low	85	10
2.	Low	127	21
3.	Middle	95	12
4.	Middle	142	25
5.	Middle	170	45
6.	Middle	200	50
7.	Middle	225	65
8.	Middle	248	75
9.	Middle	255	85
10.	Middle	270	92
11.	High	195	48
12.	High	255	85
13.	High	270	92
14.	High	290	110
15.	High	320	130
16.	High	335	140
17.	High	350	150
18.	High	375	175

#### HVS10R, HVS10R/6

	Position	Airflow (m³/h)	(PA)
* 1.	Low	85	10
2.	Low	110	15
3.	Middle	127	21
* 4.	Middle	150	34
5.	Middle	170	45
6.	Middle	200	50
* 7.	High	225	65
8.	High	248	75
9.	High	270	85
10.	High	290	110
11.	High	320	130
12.	High	335	140
13.	High	350	150
14.	High	375	175

### **Controls and Accessories**

A range of accessories including flexible and rigid ducting kits, controls, switches and grilles are available.

# Call: 01494 560800



Airflow Developments Limited Aidelle House, Lancaster Road, Cressex Business Park, High Wycombe, Buckinghamshire, United Kingdom, HP12 3QP E-mail: info@airflow.com Telephone: +44 (0) 1494 525252 © Airflow Developments Limited. Airflow Developments Limited reserve the right, in the interests of continuous development, to alter specifications without prior notice. All orders are accepted subject to our conditions of sale which are available on request



Visit: airflow.com